# PIONEER **Health Data Research Hub**

## **Society of Acute Medicine Benchmarking Audit-**National Summer 2022

#### Data range for infographic: 23.06.2022 (24-hour period) Other extended time periods are available on request

Data about 8,344 patients from the Society of Acute Medicine Benchmarking Summer 2022 audit from 146 hospitals across UK. Data on hospital unit structure, staffing, patient demographics, acuity at admission, frailty, care pathways & readmission status.

## **Hospitals Participated**

• 2022-146

## **Total Bed Capacity**

- Large Units **54%** (500+ beds)
- Medium Units **45%** (100-499 beds)
- Small Units 1% (0-99 beds)



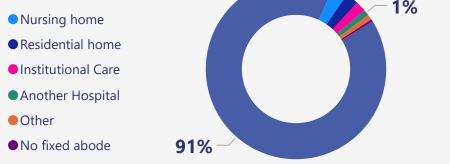
## **Location Before Arrival**

## Demographic

This dataset includes: Age


3%

Home



- Young adults 4% (ages 18-24)
- Adults 32% (ages 25-59)
- Older adults **64%** (ages 60+) Gender
  - Male **48%**
  - Female 52%





NEWS Median- 1 (IQR 0-3)







08:00-19:59

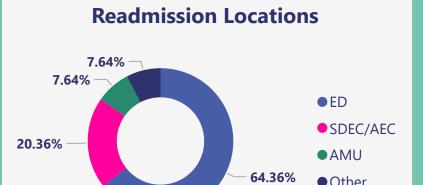
00:00-07:59

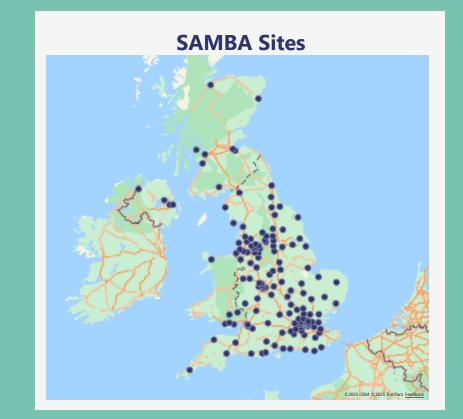
## 20:00-23:59

**1K** 

## **Vital Status**

- **7K** Discharged on SAMBA Day
- **1K** Remained in Hospital (Including ICU)
- 246 Died in hospital
- **156** Transferred to other healthcare facility
- **71** In-Hospital (readmitted after discharge)







## **Average Days for Readmission**

- ED 4 Days
- SDEC 4 Days
- AMU 4 Days
- Other **4** Days

#### Other associated data available upon request

**Contact us at:** www.pioneerdatahub.co.uk pioneer@uhb.nhs.uk